

Wireless Networking Available!

CL-5500 SERIES

Label Printing Scale

- Dual Range 30 lb & 60 lb Capacities
- 4,000 PLU's Standard Ingredients Messages
- Ethernet Built-in Optional Wireless Networking
- 50 Standard Label Formats
- Legal for Trade COC # 07-042A4
 Measurement Canada Pending

ID UNIT PRICE

0000



Measurement Canada Approved



ked Ham

CAUTION

CL-5500 SERIES | Label Printing Scale





SIRLOIN	PORK	TURKEY	RIB	LEG	CUBES	LEG
CUBE	GROUND		VEAL	VEAL	PORK	PORK
STEAK	CHICKEN		SHANK	BREAST	SPARERIB	RIBLETS
CHUCK	GROUND	LAMB	VEAL	VEAL CUBE	PORK LOIN	PORK
ROAST	VEAL	PATTIES	CUBES	STEAK	TOP LOIN	STIR FRY
BEEF	CHICKEN	CHICKEN	VEAL FOR	VEAL	PORK	SMOKED
CUBES	KABOB	SKEWER	STEW	BONES	SAUSAGE	BACON
SHORT RIBS	SHRIMP SKEWER	BEEF SKEWER	LAMB LOIN	LAMB RIB CHOPS	DUCK	GEESE

PLU Keys 🔺



Label Cartridge 🔺



Features

Displays

The CL5500 is equipped with two high quality, easy to read LCD Displays. The operator side displays are used to show Tare Weight, Unit Weight, Unit Price and Total Price on the left. The display on the right is used to display PLU names, Scrolling Messages and Programming Menus.

Keyboard

The Double Click Call feature allows the operator to recall PLUs by doubleclicking the speed key instead of having to use the shift key.

The standard Bench Model comes equipped with 96 (48 x 2) quick look up keys while the Pole and Hanging Models have 144 (72 x 2). These keys may also be programmed to be special function keys.

Printer & Label Cartridge

Achieve print speeds up to 100 mm/sec with a print resolution of 202 dpi. The removable label cartridge's simple design allows operators a method of quickly and easily reloading labels.

Label Formats

The CL5500 supports various die cut or continuous label sizes up to 200mm in length with the 50 preset label formats stored in its memory. With CL-Works Pro software, you can add up to 20 more custom label formats.



Customer Side Display A

Label Editor

CL Works Pro - PC Software



- Easy PLU management control for all scales
- Simple PLU import & export
- Manage PLU's in multiple departments
- Supports WEP, WPA, & WPA2 Encryption

Networking Capabilities

- TCP/IP Communications
- 100 Base T Ethernet (Built-in)
- Optional IEEE 802.11g/n Wireless

Data Editing

CL-Works Pro offers an easy-to-use data editing solution for businesses in supermarkets, grocery stores, delicatessens, and other retail markets. Manage all retail activities from PLUs to label formats.

Data Analysis

CL-Works Pro provides solution for analyzing sales data quickly, easily and accurately. The accumulated data would become an asset for users who want to get deeper insights from the data in order to make better predictions.

Compatibility

CL-Works Pro is compatible with all CL Series Label Printing Scales that use the most recent firmware. Control multiple scales remotely and efficiently manage your retail process.

Compatible Popular Scale Management Software Packages*

If you use either Applied Data Corporation's InterScale Scales Manager or Invatron's E-Plum to manage your scales, then you can easily add the CAS CL Family of Label Printing Scales to your network!*





*E-Plum Scale Management Software is owned and sold by Invatron Systems Corp. For more information, please visit www.invatron.com. InterScale Scales Manager is owned and sold by Applied Data Corporation. For more information, please visit www.applieddatacorp.com.

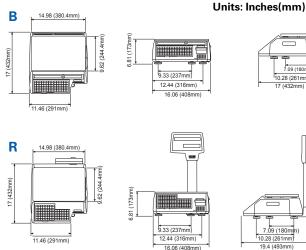


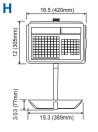
CL-5500 SERIES | Label Printing Scales

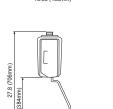
Features

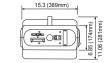
- 30 lb and 60 lb Capacities Dual Range
- 4,000 PLU's w/Direct Ingredient Messages Max 2,100 Characters
- Speed Keys CL5500B: 96 (48 keys x 2) CL5500R: 144 (72 keys x 2) CL5500H: 144 (72 keys x 2)
- 50 Standard Label Formats/Up to 20 Custom Labels
- High Speed Thermal Printer
- Flash ROM for easy firmware upgrades
- Multiple barcode formats
- English, Korean, Chinese, or Spanish Characters
- Same Menu Code System as the CL5000

DIMENSIONS









23.9 (607





CAS Corporation 99 Murray Hill Parkway East Rutherford, NJ 07073 (800) 223-4227 • Fax (201) 933-9025 http://www.cas-usa.com

- Works with CL-Works Pro Software PLU Editor - Label Editor - Keypad Editor Compatible with Microsoft Windows[®] 7/8/10
- Approvals NTEP COC # 07-042A4
 Measurement Canada Pending

Options

- Wireless Networking
- Remote Platform
- Full Body Protective Cover
 Label Cartridge
- Fish Pan

SPECIFICATIONS

Model	CL5500-B	CL5500-R	CL5500-H			
Weighing Conseits	30 lb Capacity Dual Range 0 - 15 x 0.005 lbs / 15 - 30 x 0.01 lbs - 0 - 6 x 0.002 kg / 6 - 15 x 0.005 kg					
Weighing Capacity	60 lb Capacity Dual Range 0 - 30 x 0.01 lbs / 30 - 60 x 0.02 lbs - 0 - 15 kg x 5 g / 15 - 30 kg x 10g					
Measurement Type	Load Cell					
Display Type	LCD & Alphanumeric					
Display Digit	4/4/6/6 - Tare/Weight/Unit Pr/Total Pr					
Weight Units	lb or kg					
Printer	Thermal Print					
Label Size	Width: 40mm ~ 60mm - Length: 30mm ~ 200mm					
Barcode Formats	UPC-A, UPC13, EAN13, EAN13+5, I2of5, Code128, Code93, Codabar, and more					
Interface	RS-232C / TCP/IP / USB					
Keyboard Interface	PS/2					
Power Source	AC 100 ~ 240V, 50/60Hz					
Operating Temp	-10°C ~ 40°C / 14°F ~ 104°F					
Platter Size (in/mm) (W) x (D)	15 x 9.6 381 x 244	15 x 9.6 381 x 244	15.3 x 11.06 389 x 281			
Dimensions (in/mm) (W) x (D) x (H)	16 x 17 x 6.8 406.4 x 432 x 173	16 x 17 x 23.9 406.4 x 432 x 607	16.5 x 11.06 x 27.8 420 x 281 x 706			
Product Weight	24 lbs (10.9 kg)	25 lbs (11.3 kg)	31.3 lbs (14.2 kg)			
MODEL	CL5500-RP Remote Platform					
Max. Capacity	30 kg / 60 lb					
Weighing Capacity	Dual Range 0 - 15 x 0.05 lbs / 30 - 60 x 0.1 lbs 0 - 15 x 0.002 kg / 15 - 30 x 0.005 kg					
Platter Size	15.75 x 11.8 x 3.4(H) 400 x 300 x 86(H)					

Specifications are subject to change for improvement without prior notice.